

1001 PENNSYLVANIA AVENUE, NW EAST END - WASHINGTON DC

IOOI PENNSYLVANIA AVENUE WASHINGTON, SC

938 SF to 3,055 SF Available



1001 PENNSYLVANIA AVENUE

Washington, DC

MILLER WALKER RETAIL REAL ESTATE

NEIGHBORHOOD

The East End is situated between The White House and Capitol Hill. It is a historic neighborhood that is overflowing with restaurants, shops, and museums. The East End is also home to the headquarters of many major government organizations, including the FBI, IRS, and EPA.

BY THE NUMBERS



0.5 Mi Radius





Total Population 0.5 Mi Radius

NEARBY RETAIL

0.5 Mi Radius
























938 SF - 6,884 SF

MILLER WALKER
RETAIL REAL ESTATE

TENTH STREET



ELEVENTH STREET

SURROUNDED BY GREAT RETAIL AND RESTAURANTS ZZATNYTINYA



ANN TAYLOR











NATIONAL

PDRTRAIT

GALLERY

wework



McDonald's







* DRET A MANGER >








G Street


















FBI







reedom Plaza

UBWAY?

Wilson





TRUMP

INTERNATIONAL HOTEL







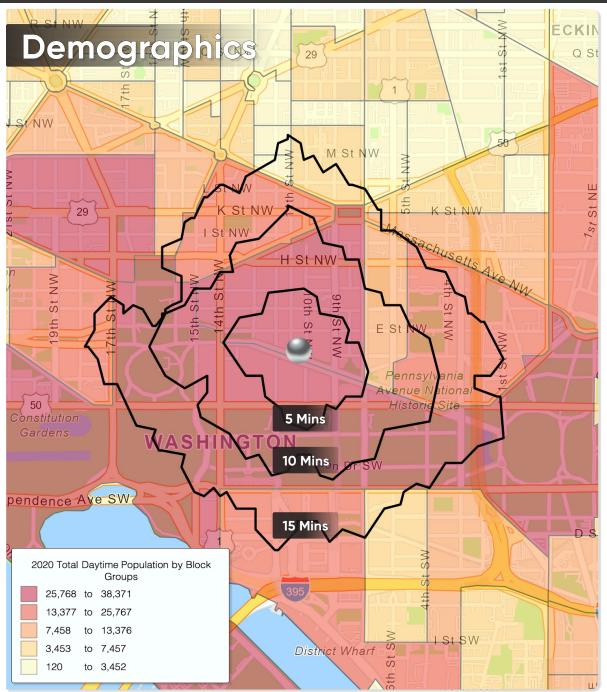


PNCBA

1001 PENNSYLVANIA AVENUE

Washington, DC





WALK TIME	5 MIN WALK	10 MIN WALK	15 MIN WALK
2020 Daytime Population	11,965	52,843	94,700
2020 Resident Population	1,035	2,993	8,671
2020 Average Household Income	\$231,925	\$207,421	\$174,437

DISTANCE	.25 MILE RING	.5 MILE RING	1 MILE RING
2020 Daytime Population	15,612	59,786	184,982
2020 Resident Population	1,073	4,061	36,585
2020 Average Household Income	\$231,924	\$200,313	\$147,104

DRIVE TIME	5 MIN DRIVE	10 MIN DRIVE	15 MIN DRIVE
2020 Daytime Population	113,186	469,467	887,538
2020 Resident Population	15,864	219,178	620,093
2020 Average Household Income	\$161,602	\$155,637	\$148,514

www.millerwalker.com









DEMOGRAPHICS

Ring of 0.25 miles

MILLER WALKER RETAIL REAL ESTATE

1001 Pennsylvania Ave NW, Washington, District of Columbia, 20004











\$231,924

2021 Average Household Income

1,073 2021 Resident

Population

33,150

2021 Total Daytime Population 63%

2019 Adult Pop. Household Size With Bachelor's Degree or Higher

1.43

43.2 2021 Average

2021 Median Age

HOUSEHOLD SPENDING



\$136,497

2021 Average Disposable Inc



\$4,416,334

(In \$ Thousands) 2021 Total Resident Spending



\$5,530

Apparel & Services



\$9,764

Eating Out



\$12,877

Groceries

Tapestry Segments



Laptops and Lattes

100%

esri

EMPLOYMENT / TOTAL DAYTIME POPULATION

White Collar

Blue Collar



96%

0%

4%



2021 Total Daytime Population

DEMOGRAPHICS

Ring of 0.5 miles

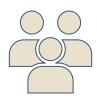
MILLER WALKER RETAIL REAL ESTATE

1001 Pennsylvania Ave NW, Washington, District of Columbia, 20004



\$200,313

2021 Average Household Income



4,061

2021 Resident **Population**



98,987

2021 Total Daytime Population

Laptops and Lattes



52%

2019 Adult Pop. With Bachelor's Degree or Higher



1.47

2021 Average Household Size 39.7

2021 Median Age

HOUSEHOLD SPENDING



\$120,890

2021 Average Disposable Inc



\$13,495,125

(In \$ Thousands) 2021 Total Resident Spending



\$4,798

Apparel & Services



\$8,492

Eating Out



\$11,188

Groceries

Tapestry Segments



Metro Renters

90.6%

9.4%

esri

EMPLOYMENT / TOTAL DAYTIME POPULATION

White Collar

Blue Collar



Services

94%

1%

5%



2021 Total Daytime Population

DEMOGRAPHICS

Ring of 1 mile

MILLER WALKER RETAIL REAL ESTATE

1001 Pennsylvania Ave NW, Washington, District of Columbia, 20004



2021 Resident

Population









\$147,104

2021 Average

Household

Income

36,585

285,434 2021 Total

Daytime

Population

43%

2019 Adult Pop.

1.69

34.5

2021 Average Household Size With Bachelor's Degree or Higher

2021 Median Age

HOUSEHOLD SPENDING



\$94,360

2021 Average Disposable Inc



\$35,626,136

(In \$ Thousands) 2021 Total Resident Spending



\$3,634

Apparel & Services



\$6,561

Eating Out



\$8,614

Groceries

Tapestry





Metro Renters

Laptops and Lattes

Trendsetters

65.8%

19.3%

10.8%

esri

EMPLOYMENT / TOTAL DAYTIME POPULATION

White Collar





3%

8%

90%



285,434

2021 Total Daytime Population