

2501 PENNSYLVANIA AVENUE, NW WEST END - WASHINGTON DC

Up to 3,972 SF Available



2501 PENNSYLVANIA AVENUE NW

Washington, DC



NEIGHBORHOOD

Situated amid prestigious hotels including the Ritz and Hilton, with notable dining venues like Ris and La Perla nearby, this location offers a sophisticated retail setting. Surrounded by affluent residential areas, it presents a professional environment conducive to establishing a distinguished retail presence.

NEARBY RETAIL













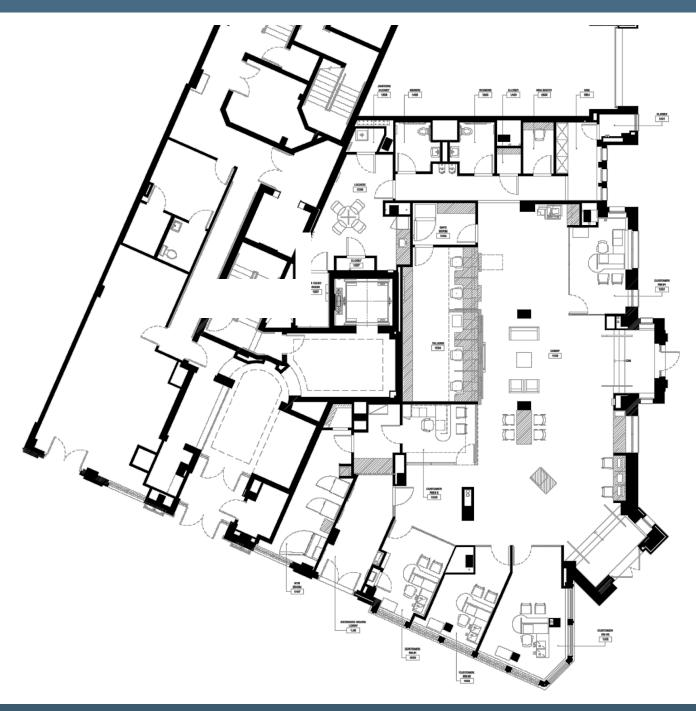
BY THE NUMBERS







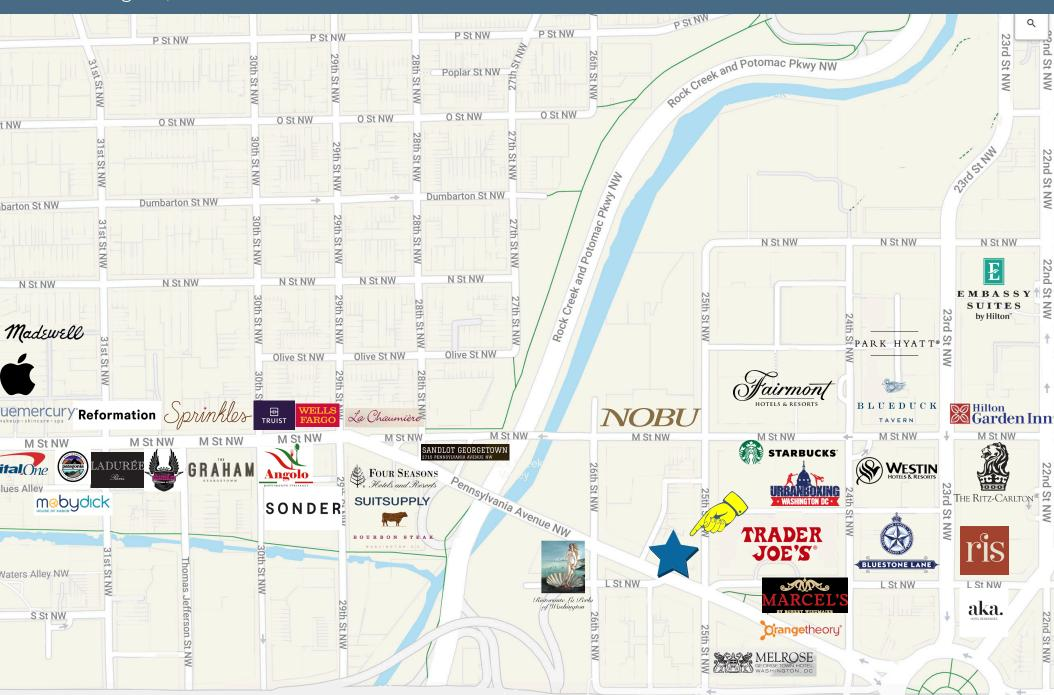




2501 PENNSYLVANIA AVENUE NW

MILLER WALKER
RETAIL REAL ESTATE

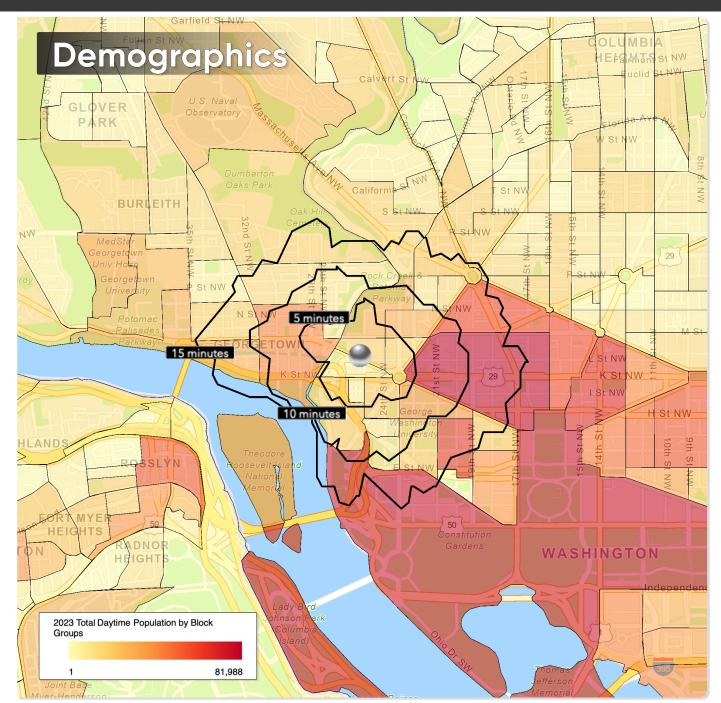
Washington, DC



2501 PENNSYLVANIA AVENUE

Washington, DC





WALK TIME	5 MIN WALK	10 MIN WALK	15 MIN WALK
2023 Daytime Population	17,651	65,118	139,553
2023 Resident Population	6,117	18,276	27,333
2023 Average Household Income	\$156,797	\$168,826	\$179,688

DISTANCE	.25 MILE RING	.5 MILE RING	1 MILE RING
2023 Daytime Population	14,644	59,461	237,424
2023 Resident Population	5,881	20,117	42,832
2023 Average Household Income	\$162,374	\$174,893	\$176,042

www.millerwalker.com





